

Hotel Marriot Courtyard Central Park, Rome, Italy 5-7 December 2024

11th Practical course on white blood cell labelling, image acquisition and interpretation.

University Hospital Sant'Andrea, Rome, Italy 7-8 December 2024









Scientific committee



A. Signore

Congress President, Nuclear Medicine, Sapienza University of Rome, Italy.



M. Sathekge

Head of NuMeD Scientific Committee. University of Pretoria, South Africa



G. Wiseman

NuMeD Scientific Committee. Mayo Clinic, Rochester, MA, USA.



A. Maes

NuMeD Scientific Committee. Groeninge Hospital, Belgium.



E. Lazzeri

NuMeD Scientific Committee. University-Hospital, Pisa, Italy.



C. Lauri

Nuclear Medicine, Sapienza University of Rome, Italy



E. Noriega-Álvarez

Head of NuMeD Committee for External Relations. University Hospital Guadalajara, Spain



K. Anzola

NuMeD Committee for External Relations. Clinica Colsanitas, Bogotà, Colombia



C. Van de Wiele

Member of NuMeD Committee for External Relations. University of Ghent, Belgium.



F. Herranz

NuMeD Committee for External Relations. Consejo Superior de Investigaciones Cientificas, Madrid, Spain



G. Capriotti

NuMeD President. Sapienza University of Rome, Italy.



D.M. Wilson

Department of Radiology and Biomedical Imaging University of San Francisco, California, USA



D. A. Hammoud

Radiology and Imaging Sciences, Center for Infectious Disease Imaging (CIDI) NIH, Washington DC, USA



E. Estrada-Lobato

Nuclear Medicine and Diagnostic Imaging Section IAEA Division of Human Health, Vienna Austria



O. Gheysens

Nuclear Medicine Hôpital Universitaire Gasthuisberg, Leuven Belgium

Local organizing committee

Michela Varani Valeria Bentivoglio Giuseppe Campagna Daniela Prosperi Roberta Ottaviani Tommaso Pintus Vincenzo Marcello Russo Enrico D'Ippolito Pallavi Nayak

www.nuclearmedicinediscovery.org





Welcome

Following a tradition started in 1993, we present the 4th edition of the International Congress "Imaging infections and inflammation", which will be held in Rome from 5 to 7 December, 2024. Many new sessions for this "special edition".

The congress will have 2 main sections with 4 dedicated topics: Inflammation imaging (imaging inflammatory cells pre-clinical and clinical; imaging inflammatory molecules pre-clinical and clinical), Infection imaging (WBC, FDG-PET, microbial imaging pre-clinical and clinical).

Each session will include a several lectures and round table discussions.

Each topic will be discussed exhaustively from biological and nuclear medicine point of view with the participation of several scientists and clinicians, experts in the field, who will moderate the sessions.

There will be also sessions dedicated to the presentation of scientific abstracts by the participants and best abstracts will be awarded.

After the conference, for those interested, there will be a two-day advanced practical course, both in English and in Italian, to learn the techniques for labelling white blood cells, acquisition, processing and interpretation of images.

All participants will receive a certification and CME.

Thanks to the help of sponsors, we will be able to maintain a low registration fee, as it is always for our congresses and symposia.

For more information, and to download the program, abstract form and registration form, please visit: http://www.nuclearmedicinediscovery.org/events.asp

Credits of ECM (Italian Continuing Medical Education)



Credits of EACCME (European Accreditation Council for Continuing Medical Education



Preliminary Program

Thursday 5th of December

14:00-16:30 Opening symposium

14:30-14:50 Opening lecture "40 years of imaging inflammation/infection" - Prof. Alberto Signore

14:50-15:10 Special lecture "Infections in 2050: is it just a MRSA problem?" - Prof. Miriam Lichtner

15:10-15:30 Special lecture "The complicate puzzle for diagnosis of endocarditis" - Dr. Maria N. Pizzi

15:30-15:50 Special lecture "Radiolabelled WBC: gold standard to retire?" - Prof. Christopher Palestro

15:50-16:10 Special invited lecture "Imaging the pathogens: is it feasible?" - Prof. Mike Sathekge

17:00-22:00 Guided tour and Social dinner for speakers and accompanying persons.

Friday 6th of December

08:30-10:30 Session 1: Radiolabelled white blood cells

08:30-08:50 A diagnostic flow-chart for the diagnosis of vascular graft infections. Dr. Chiara Lauri

08:50-09:10 FDG or WBC for IE and CIED? Prof. Paola Erba

09:10-09:30 Dual time FDG-PET imaging for Endocarditis. Dr. Edel Noriega

09:30-10:00 Free presentations

10:00-10:30 Round table discussion

10:30-11:00 Coffee break

11:00-13:00 Session 2: Radiolabelled white blood cells

11:00-11:20 WAIOT guidelines for the diagnosis of osteomyelitis and PJI. Prof. Carlo Romanò

11:20-11:40 The Nuclear Medicine point of view for OM and PJI. Dr. Chiara Lauri

11:40-12:00 Fracture related osteomyelitis (to be defined)

12:00-12:30 Free presentations

12:30-13:00 Round table discussion

13:00-14:00 Lunch

14:00-16:00 Session 3: FDG-PET

14:00-14:20 The role of ¹⁸F-FDG-PET in spondylodiscitis. Dr. Elena Lazzeri

14:20-14:40 ¹⁸F-FDG, ¹⁸F-NaF and ⁶⁸Ga-octreotide in Rheumatic diseases. Prof. Olivier Gheysens

14:40-15:00 ¹⁸F-FDG-PET in TBC: should it be clinical routine? Prof. Mike Sathekge

15:00-15:20 The role of ¹⁸FDG-PET in fever and inflammation of unknow origin. Prof. Lucia Leccisotti

15:20-15:40 Free presentations

15:40-16:00 Round table discussion

16:00-16:30 Coffee break

16:30-19:00 Session 4: Imaging of inflammation and cancer microenvironment

16:30-16:50 Detecting T-cells with radiolabelled probes (to be defined)

16:50-17:10 Imaging activated T-cells. Prof. Alberto Signore

17:10-17:30 ¹⁸F-AraG for monitoring immunotherapy. Prof. Jelena Levi

17:30-17:50 Imaging CD8+ T-cells (to be defined)

17:50-18:30 Free presentations

18:30-19:00 Round table discussion

Saturday 7th of December

08:30-10:30 Session 5: Imaging of pathogens

08:30-08:50 Invited lecture. Dr. Sanjay Jain

08:50-09:10 Imaging the bacterial cell wall. Dr. David Maybin Wilson

09:10-09:30 Siderophores and other strategies for imaging bacteria. Dr. Milos Petrik

09:30-10:00 Free presentations

10:00-10:30 Round table discussion

10:30-11:00 Coffee break

11:00-13:00 Session 6: Imaging of pathogens

11:00-11:20 In vivo detection of fungal infections. Dr. Dima Hammoudd

11:20-11:40 How to use UBI 29-41. Dr. Archana Mukherjee

11:40-12:00 Radiolabelled Vancomycin for Gram+ bacteria. Prof. Philip Elsinga

12:00-12:30 Free presentations

12:30-13:00 Round table discussion and awards

13:00 end of congress and lunch

Practical course

Saturday 7th of December (practical course on WBC labelling)

14:00-16:00 Imaging infections with WBC and mAb

16:00-16:30 Coffee break

16:30-18:30 WBC labelling: methods and facilities

19:30 Social dinner

Sunday 8th of December (practical course on WBC labelling)

08:30-09:00 Transfer to Sant'Andrea hospital

09:00-10:30 Practical session of WBC labelling with 99mTc (part 1)

10:30-11:00 Coffee break

11:00-13:00 Practical session of WBC labelling with 99mTc (part 2)

13:00 end of course



Previous editions

First Edition 2013

1st European course Imaging Infections and Inflammation

12-14 December 2013 Ospedale S. Andrea, Rome, Italy

Organized by:

Alberto Signore (Rome, Italy) Elena Lazzeri (Pisa, Italy) Josè Martin-Comin (Barcelona, Spain)



Under the auspices of:





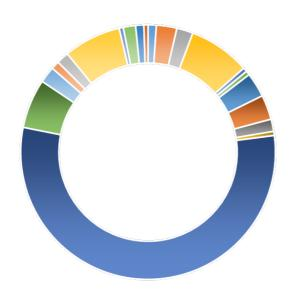








195 Partecipants - 20 countries



- Argentina
- Australia
- Austria
- Belgium
- Colombia
- Czech Republic
- France
- Germany
- Greece
- Israel
- Italy
- Netherland
- Poland
- Portugal
- Slovenia
- Spain
- Switzerland
- UK
- United States
- Vietnam

Second Edition 2016

2nd European Congress **Imaging Infections** and Inflammation

> **Hotel Marriott Central Park** Via G. Moscati, Rome, Italy

Organized by:

Alberto Signore (Rome, Italy) Elena Lazzeri (Pisa, Italy) Andor Glaudemans (Groningen, NL) Luca Burroni (Siena, Italy) Christophe Van de Wiele (Ghent, Belgium)



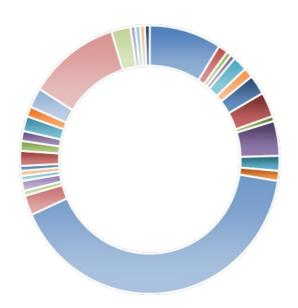
12 and 13 December 2016

With the patronage of:





173 Partecipants - 31 countries



- Belgium
- Bosnia and Herzegovina
- Bulgaria
- Canada
- Colombia
- Croatia
- Denmark
- France
- FYR of Macedonia
- Germany
- Greece
- Israel
- Italy
- Kazakhstan
- Latvia
- Lithuania
- New Zealand
- Portugal
- Romania
- Russian Federation
- Serbia
- Slovenia
- Spain
- Sweden
- Switzerland
- The Netherlands
- Turkey
- UK
- Ukraine
- USA
- Uzbekistan

Third Edition 2019

3rd advanced course and congress

Imaging infections and inflammation

9-12 December 2019, Roma, Italy
Hotel Marriot Courtyard Central Park

Organized by: V. Artiko, S. Auletta, A. Glaudemans, E. Lazzeri, A. Maes, M. Sathekge, A. Signore, G. Wiseman

www.nuclearmedicinediscovery.org/events.asp

With the patronage of:

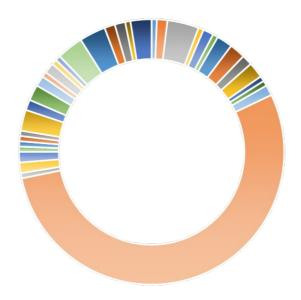


and

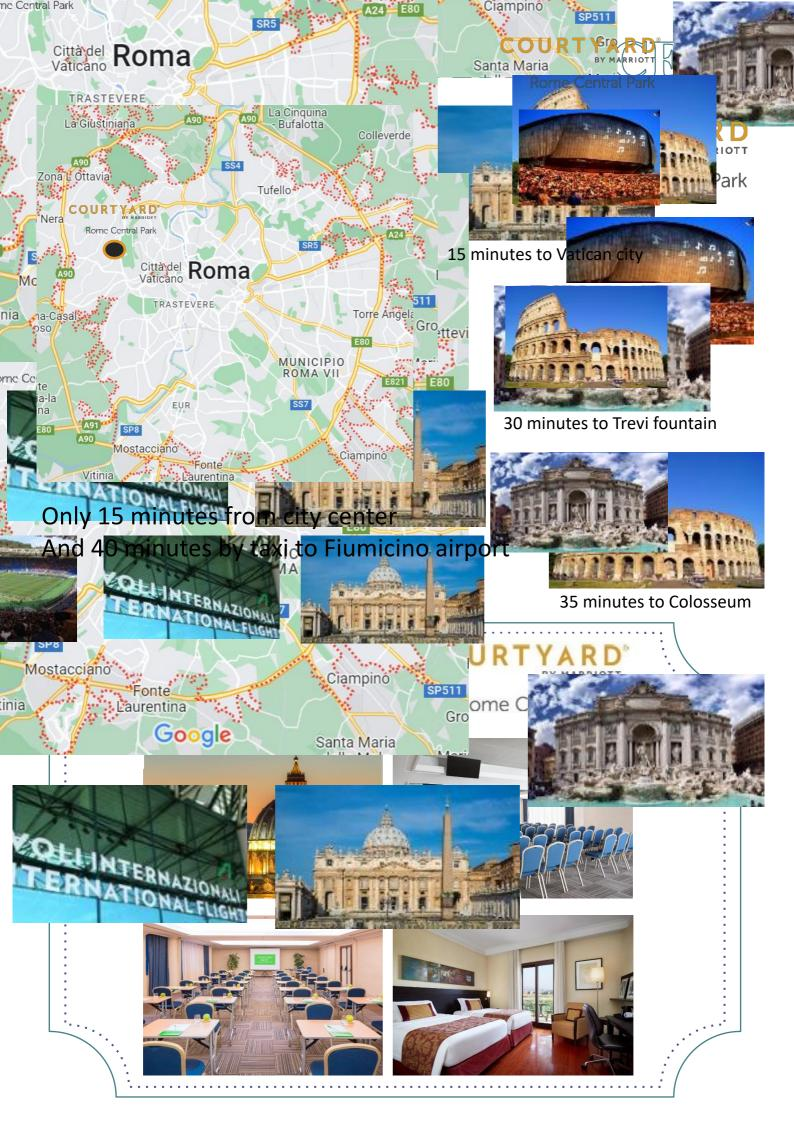




206 Partecipants - 34 countries



- Armenia
- Belarus
- Belgium
- BulgariaCroatia
- Czech Republic
- Denmark
- Estonia
- Finland
- France
- FYR of Macedonia
- Greece
- Hungary
- Italy
- = Kazakhstan
- Kuwait
- Kyrgyzstan
- Latvia
- Lithuania
- Malaysia
- Montenegro
- Poland
- Romania
- Russian Federation
- Serbia
- Singapore
- Slovenia
- South Africa
- Spain
- Sweden
- The Netherlands
- Tunisia
- Turkey
- Ukraine
- USA



With non-conditioning support of:













